# BMO 2 We're here to help."

## Q2 2017 Fact Sheet

**Our Strategic Priorities** 

do for our customers

brand promise

business

1

2

3

5



### **Our Vision**

To be the bank that defines great customer experience

## Who We Are

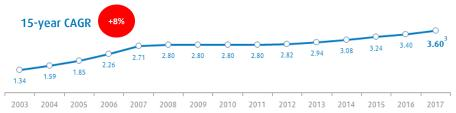
Established in 1817, BMO Financial Group is a highly diversified financial services provider based in North America. With total assets of \$719 billion and more than 45,000 employees, BMO provides a broad range of personal and commercial banking, wealth management and investment banking products and services to more than 12 million customers. BMO is the 8th largest bank in North America as measured by assets <sup>1,2</sup>

## Our Guiding Principle

We aim to deliver top-tier total shareholder return and balance our commitments to financial performance, our customers and employees, the environment and the communities where we live and work

## Dividends Declared (\$ per share)

BMO has the longest running dividend payout record of any company in Canada, at 188 years



### Shareholder Centre

(Ticker: BMO; exchanges: TSX, NYSE)

Achieve industry-leading **customer loyalty** by delivering on our

Enhance **productivity** to drive performance and shareholder value

Accelerate deployment of digital technology to transform our

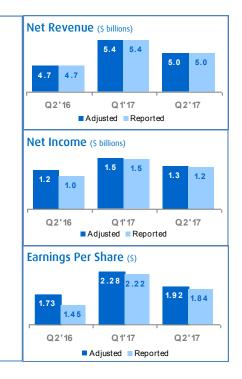
4 Leverage our consolidated **North American platform** and expand strategically in select global markets to deliver growth

Ensure our strength in risk management underpins everything we

- Current quarterly dividend: \$0.90
- Q2 Dividend Payout Ratio: 47.6%; Target: 40-50%
- Dividend Yield <sup>1,3</sup>: 3.72%
- Market Capitalization<sup>1</sup>: \$63.0B
- Common Shares Outstanding<sup>1</sup>: 652.1 million

## Credit Ratings (Senior Debt / Outlook)

Moody's	S&P	Fitch	DBRS
A1	A+	AA-	AA
Negative	Stable	Stable	Negative



## Key Metrics<sup>1</sup> – Q2'17

Balance Sheet (\$ billions)		Capital Ratios		Bank Inform	<b>Bank Information</b>	
Assets	718.9	CET1	11.3%	Employees	45,765	
Loans	367.6	Tier 1	12.8%	Branches	1,520	
Deposits	488.2	Total Capital	14.9%	ABMs	4,672	

Adjusted Net Income by


Operating Group – LTM<sup>4</sup>

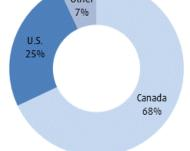
U.S. P&C 19% BMO CM

73%

MO WM

18%





1 As at April 30, 2017

2 Source: Bloomberg

3 Annualized based on Q3`17 declared dividend of \$0.90

anadian

P&C

40%

4 Reported net income by operating group (excludes Corporate Services): Canadian P&C 41%, U.S. P&C 18%, BMO WM 17%, BMO CM 24%; by geography last twelve months (LTM): Canada 71%, U.S. 23%, Other 6%

## **Operating Group Overview**

### Canadian P&C

- Provides a full range of financial products and services to eight million customers
- Strong commercial banking business, as evidenced by BMO's number two ranking in Canadian market share for business loans up to \$25 million
- Helping customers make the right financial decisions as they do business with us seamlessly across our channels: getting advice from our bankers at their places of business or ours, in over 900 branches, on their mobile devices, online, over the telephone, and at nearly 3,300 automated banking machines across the country

### <u>Q2'17 Highlights</u>

- Continued good balance sheet momentum
- Net income up 1% Y/Y; Revenue up 3% Y/Y reflecting higher balances and higher non-interest revenue
- Average loans up 5% (personal 4%, commercial 8%) and deposits up 8% Y/Y (personal 8%, commercial 8%)

### U.S. P&C

- Helping more than two million customers feel confident in their financial decisions
- Customers are served through nearly 600 branches, contact centres, online and mobile banking platforms and almost 1,400 ABMs across eight states
- Attractive branch footprint and top-tier deposit market share in key U.S. Midwest markets (including Illinois, Wisconsin, Indiana, Minnesota, Missouri and Kansas)

#### Q2'17 Highlights

- Continued good expense management with positive operating leverage
- Continued but moderating commercial loan growth of 5%; deposits relatively flat with personal deposits up 6% Y/Y

### **BMO Wealth Management**

- Serves a full range of client segments, from mainstream to ultra-high net worth and institutional, with a broad offering of wealth management products and services including insurance
- Global business with an active presence in markets across Canada, the United States, Europe and Asia
- Lines of business include: BMO Nesbitt Burns, BMO InvestorLine, BMO Private Banking, BMO Asset Management, and BMO Insurance

### Q2'17 Highlights

- Strong results in both Traditional Wealth and Insurance with continued benefit from productivity initiatives
- Net revenue up 17% Y/Y reflecting a prior year investment write-down, underlying business growth and the impact of improved markets
- AUM/AUA up 13% Y/Y due to improved equity markets and underlying business growth

### **BMO Capital Markets**

- North American-based financial services provider offering a complete range of products and services to corporate, institutional and government clients
- Approximately 2,400 professionals in 30 locations around the world, including 16 offices in North America
- Top-ranked economic, equity and fixed income research, sales and trading capabilities with deep expertise in core sectors

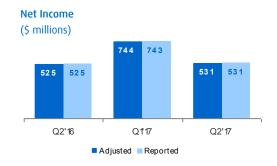
### <u>Q2'17 Highlights</u>

- Good Y/Y net income growth and continued positive operating leverage
- Adjusted and reported net income up 12% Y/Y reflecting strong investment banking revenue performance
- Adjusted efficiency ratio of 57.0% (57.1% reported); continued positive operating leverage of 4.7% (4.6% reported)

	Jill Homenuk	BMO Financial Group	Corporate Service	Corporate Service net income / (loss) - not included in		
Contact Information	Head, Investor Relations	100 King Street West	Operating Group	Net income:	ncome:	
	Tel: 416-867-4770	1 First Canadian Place 10th Floor	(C\$ millions)	Adjusted (\$90) (\$143)	Reported	
	Email: jill.homenuk@bmo.com		Q2'17 Q1'17		(\$103) (\$157)	
	http://www.bmo.com/investorrelations	Toronto, ON M5X 1A1	Q2′16	(\$98)	(\$241)	

Adjusted measures are non-GAAP measures, see page 33 of the F2016 Annual Report for more information

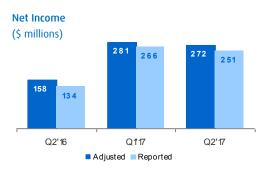
Q2 2017 Fact Sheet



Net Income (US\$ millions)

Net Income









321